

# **Ukraine's State Budget 2023**

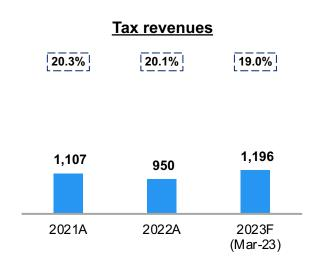


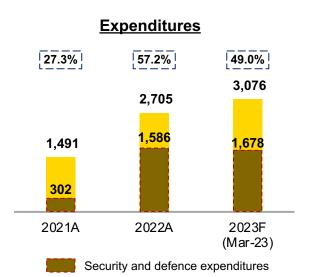
## State Budget Law 2023: key highlights

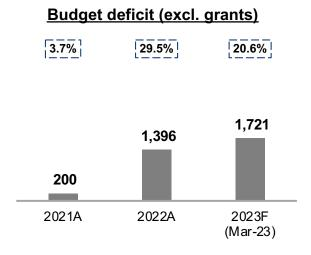
## **Key macroeconomic assumptions**

	2021A	2022F	2023F
Nominal GDP, UAHbn	5,460	4,728	6,279
Real GDP growth, %	3.4%	(32.0%)	3.2%
CPI (eop), % (actual)	10.0%	26.0%	28.0%
Unemployment rate, %	9.9%	17.5%	18.7%
Trade balance, USDbn (actual)	(2,671)	(24,341)	(15,293)

### Key State budget indicators (UAHbn and % of GDP)







## State Budget Law 2023

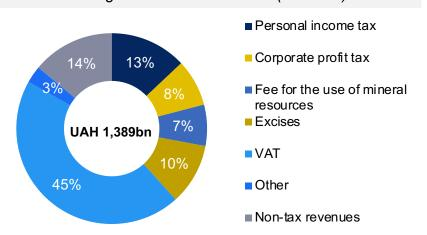
UAH m	FY 2021 (Actual)	FY 2022 (Actual)	FY 2023 (Budget Law as of Mar)	% diff.
Revenues (excl. grants)	1,295,607	1,306,305	1,389,245	+6%
Tax revenues, incl.	1,107,091	949,764	1,195,657	+26%
Personal income tax and income charge	137,555	148,427	180,341	+22%
Corporate profit tax	147,752	117,050	110,700	(5%)
Fee for the use of mineral resources	80,749	85,365	97,158	+14%
Excises	162,451	102,353	144,275	+41%
VAT (net of VAT reimbursement)	536,489	467,001	622,600	+33%
Export and Import duties	38,177	26,246	37,867	+44%
Non-tax revenues (excl. grants)	188,516	356,541	193,588	(46%)
Expenditures	(1,491,206)	(2,705,423)	(3,075,880)	+14%
General public functions, incl.:	(206,789)	(201,999)	(358,708)	+78%
Debt service	(150,063)	(156,516)	(275,943)	+76%
Security and Defense	(301,937)	(1,586,196)	(1,677,542)	+6%
Economic activity	(181,277)	(95,368)	(144,668)	+52%
Protection of environment	(8,200)	(4,714)	(5,943)	+26%
Municipal utilities and services	(164)	(529)	(88)	-
Healthcare	(171,017)	(184,268)	(175,503)	(5%)
Intellectual and physical development	(15,970)	(11,051)	(12,309)	+11%
Education	(63,840)	(58,508)	(65,599)	+12%
Social welfare	(339,279)	(425,987)	(449,241)	+5%
Interbudgetary transfers	(202,733)	(136,803)	(186,280)	+36%
Net lending	(4,534)	3,326	(34,193)	n.a.
Primary state budget balance (excl. grants)	50,071	(1,239,276)	(1,444,885)	+17%
Overall state budget balance (excl. grants)	200,134	(1,395,792)	(1,720,827)	+23%

## The government pursues prudent fiscal management in difficult circumstances

## State Budget 2023 vs State Budget 2022

UAHbn	FY2022 (Actual)	FY2023 (Budget Law as of Mar)	%diff	
Revenues (excl. grants)	1,306.3	1,389.2	+6%	
Expenditures	2,705.4	3,075.9	+14%	
Net lending	3.3	(34.2)	n.a.	
Primary state budget balance (excl. grants)	(1,239.3)	(1,444.9)	+17%	
Overall state budget balance (excl. grants)	(1,395.8)	(1,720.8)	+23%	

#### State budget revenue breakdown (FY 2023)



#### State budget expenditure breakdown (FY 2023)

