

Ukraine: Investor Presentation



MINISTRY OF FINANCE OF UKRAINE

September 2021

Disclaimer

IMPORTANT: You must read the following before continuing. In accessing this document ("Information"), you agree to be bound by the following terms and conditions.

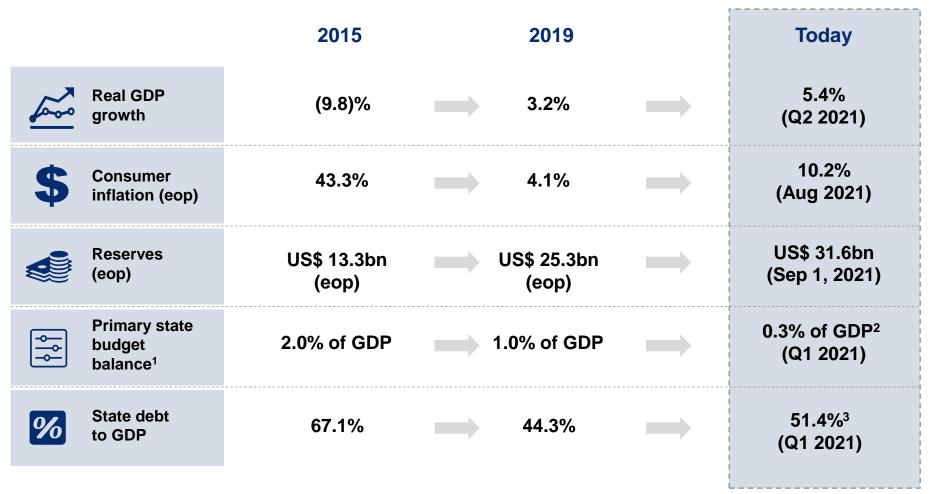
The Information is not an offer or invitation to, or solicitation of, any such distribution, placement, sale, purchase or other transfer of any securities in the territory of Ukraine.

The Information does not constitute or form part of, and should not be construed as an offer or the solicitation of an offer to subscribe for or purchase any securities, and nothing contained therein shall form the basis of or be relied on in connection with any contract or commitment whatsoever, nor does it constitute a recommendation regarding any securities.

The Information contains forward-looking statements. All statements other than statements of historical fact included in the Information are forward-looking statements. Forward-looking statements give Ukraine's current expectations and projections relating to its financial condition, results of operations, plans, objectives, future performance and business. These statements may include, without limitation, any statements preceded by, followed by or including words such as "target," "ebleve," "expect," "aim," "intend," "may," "anticipate," "estimate," "plan," "project," "will," "can have," "likely," "should," "would," "would," "could" and other words and terms of similar meaning or the negative thereof. Such forward-looking statements involve known and unknown risks, uncertainties and other important factors beyond control of the Ministry of Finance of Ukraine that could cause actual results, performance or achievements to be materially different from the expected results, performance or achievements expressed or implied by such forward-looking statements. Such forward-looking statements. Such forward-looking statements are based on numerous assumptions regarding Ukraine's present and future strategies and the environment in which it will operate in the future.

No representation, warranty or undertaking, express or implied, is made as to, and no reliance should be placed on, the fairness, accuracy, completeness or correctness of the Information or the opinions contained therein. The Information, including but not limited to forward-looking statements, applies only as of the date of this document and is not intended to give any assurances as to future results. The Ministry of Finance expressly disclaims any obligation or undertaking to disseminate any updates or revisions to the Information, including any fiscal data or forward-looking statements, and will not publicly release any revisions it may make to the Information that may result from any change in expectations, any change in events, conditions or circumstances on which these forward-looking statements are based, or other events or circumstances arising after the date of this document.

Ukraine's economy: dynamics of selected indicators



Note 1 Primary state budget balance defined as state budget revenues minus expenditures excl. debt service and minus net lending

Note 2 Estimated based on primary state budget balance of UAH 12.7bn during Q2 2020 – Q1 2021 and actual nominal GDP of UAH 4,349bn during Q2 2020 – Q1 2021

Note 3 Estimated based on actual state debt of UAH 2,235bn as of Mar 31, 2021 and actual nominal GDP of UAH 4,349bn during Q2 2020 - Q1 2021

Sources State Statistics Service of Ukraine, NBU, State Treasury

Extensive governmental response to tackle Covid-19 impact



Economy Stimulus Program

SMEs support:

- Expansion of Affordable Loans "5-7-9%" program to help SMEs affected by the lockdown
- Provision of portfolio state guarantees for loans and partial compensation of loan principal
- Moratorium on tax penalties, tax exemption and relief from tax debt during lockdown¹
- One-off stimulating payments of c. US\$ 300 per private entrepreneur in December 2020



Population support:

- One-off pension increase to low-income pensioners and monthly pension top-up for retirees aged 80+ years
- Allocated c.US\$ 230m to pay unemployment and partial unemployment benefits, which includes raising the minimum support payment and providing immediate support to persons, who had just registered as unemployed
- 300% increase in salaries for medical personnel working with Covid-19 patients



Transformation of the economy:

- Transportation sector reform: spin-off of Ukrzaliznytsia, reorganization of Seaport Authority, heavy investments into transportation infrastructure
- Investments attraction: replacement of income tax with a capital withholding tax, involvement of IFIs for the implementation of investment projects
- Innovation enhancement: digital transformation strategy, R&D stimulation, reform of scientific setup

Sources CMU, Ministry of Finance, Parliament of Ukraine

UAHbn	7m2021	2021(B)	Exec. ²
Healthcare services procurement	12.3	17.5	70%
Vaccines procurement	9.2	10.5	88%
Social support of population	3.7	3.8	97%
Unemployment-related payments	1.1	1.1	100%
Other	2.7	3.1	87%
Total funds	29.0	36.0	81%

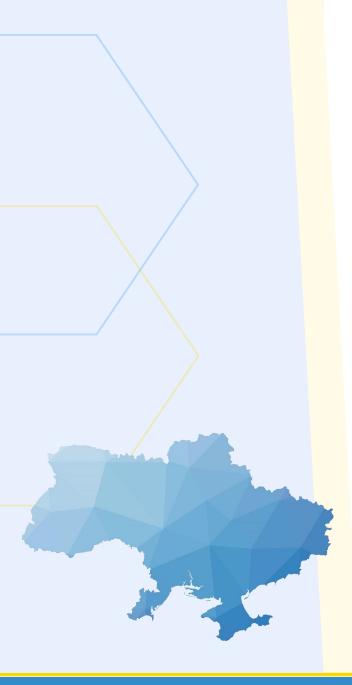
Covid-19 funds use

Vaccines procurement and rollout

Vaccine	Availablo ⁴	Received ³	Administered		
vaccine	Available	Received	1st dose	2nd dose	
Pfizer	21.1m	5.0m	2.0m	1.6m	
Sinovac	8.8m	8.8m	1.6m	1.3m	
Moderna	2.1m	2.1m	1.1m	0.9m	
AstraZeneca	7.1m	4.9m	1.0m	0.8m	
Total	39.1m	20.8m	5.8m	4.6m	

Note 1 Effective during April-May 2020, January 2021 and April 2021 Note 2 Disbursement of funds compared to budget plan Note 3 As of September 10, 2021

Note 4 Including 8.1m dozes reserved for Ukraine under COVAX program



Solid foundation for long-term economic growth

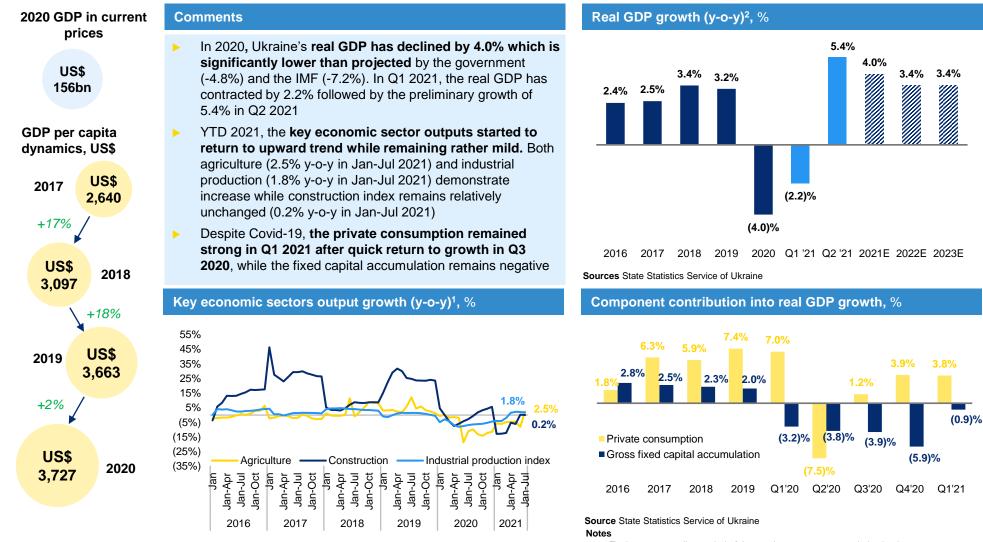
2 Return to gradual fiscal consolidation

3 Prudent debt management strategy

Reviving business climate and development prospects

5 Strong focus on ESG considerations

Accumulated economic buffer to curb Covid-19 crisis (1/2)



Source State Statistics Service of Ukraine

1 To the corresponding period of the previous year on a cumulative basis

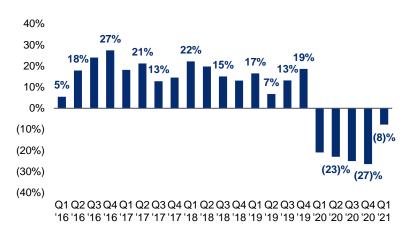
2 2021-2023 data according to the latest IMF's projections

Accumulated economic buffer to curb Covid-19 crisis (2/2)

Comments

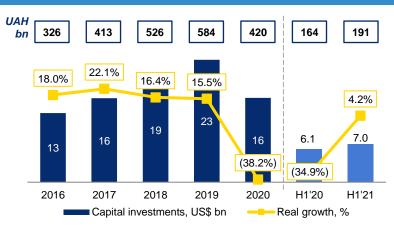
- The key contributors to industrial output increase in Jan-Jul 2021 are production of furniture (+16.4%), plastics and rubber industry (+12.4%), and machinery (+10.4%)
- Gross fixed capital accumulation remain negative, 7.8% in Q1 2021, on the back of the economic disruption caused by Covid-19
- In the H12021, the capital investments increased by 4.2% yo-y which is expected to solidify Ukraine's prospects for quick economic recovery post Covid-19 outbreak
 - Industry has been the major contributor to capital investments in H12021 accounting for c.38% followed by construction and agriculture with 11% and 10% shares respectively

Gross fixed capital accumulation, % (y-o-y)¹



Source State Statistics Service of Ukraine

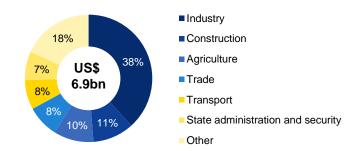
Capital investments dynamics



Source State Statistics Service of Ukraine

Note 1 To the corresponding period of the previous year on a cumulative basis

Capital investments split by sector in H1 2021, %

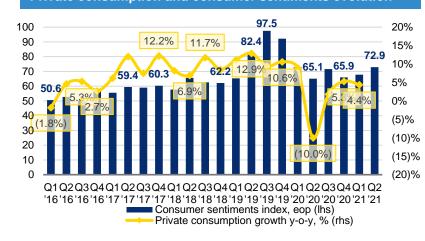


Source State Statistics Service of Ukraine

Despite economic downturn, consumer demand remains firm

Comments

- Over recent years, consumer demand was consistently driven by a number of factors, including steady rise in real wages, improving consumer sentiments (before Q1 2020), growing personal money remittances
 - Despite the economic crisis caused by Covid-19, real wages growth was mainly resilient and reached 10.2% y-o-y in July 2021, even though the growth pace has slowed due to rising inflation
- Covid-19 also had a limited impact on the retail trade which grew with double digits: the turnover increased to 13.0% in July 2021, slightly lower than in June 2021 (13.8%)
- Final private consumption grew by 5.3% and 4.4% y-o-y in Q4 2020 and Q1 2021, respectively, after a 10.0% y-o-y decline in Q2 2020



Source GFK, State Statistics Service of Ukraine



Real wages growth (%) and avg monthly nominal wages (UAH)



Source State Statistics Service of Ukraine

Retail trade growth (y-o-y)¹, %



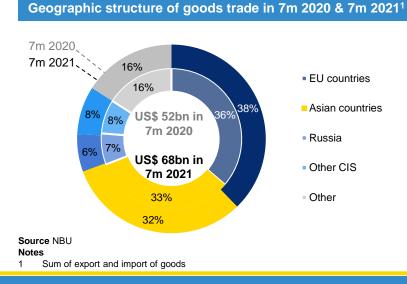
Note 1 To the corresponding period of the previous year on a cumulative basis **Source** State Statistics Service of Ukraine

Private consumption and consumer sentiments evolution

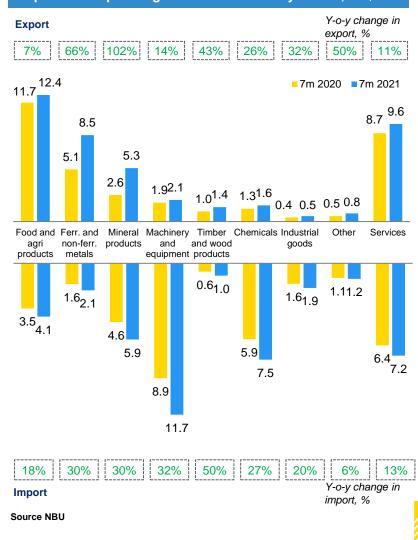
Revival of external trade in 7m 2021

Comments

- The international trade has started to recover after disruptions caused by global Covid-19 pandemic: Ukraine's goods trade turnover has increased by 30% y-o-y in 7m 2021 (to US\$ 68bn)
- The total export and import of goods and services have reached US\$ 42.2bn and US\$ 42.5bn in 7m 2021, respectively
- Exports of goods and services have risen by 27.5% y-oy in 7m 2021 with ferrous and non-ferrous metals as well as mineral products being the key drivers of such development
- Imports of goods and services have increased by 24.6% y-o-y in 7m 2021 with machinery and equipment, chemicals, and mineral products contributing the most



Export and import of goods and services dynamics, US\$ bn

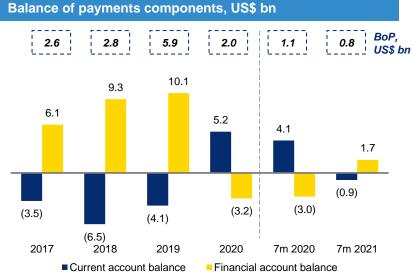


Firm external position leading to less vulnerability to external shocks

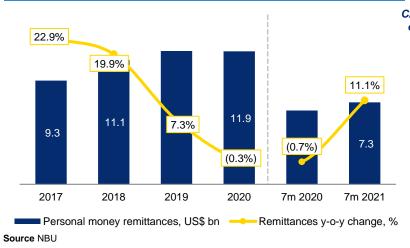
Comments

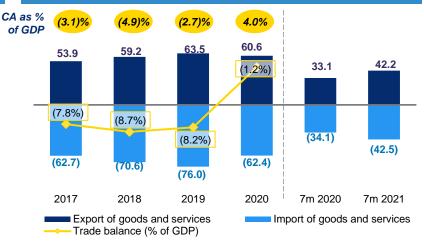
- The trade balance deficit amounted to US\$ 0.3bn in 7m 2021 which is much lower than US\$ 1.0bn in 7m 2020. The decrease in the deficit is resulting from higher growth in exports (by 27.5% y-o-y) vs imports (by 24.6% y-o-y)
- The current account (CA) balance demonstrated deficit of US\$ 0.9bn in 7m 2021 comparing to US\$ 4.1bn surplus year ago mainly due to outflows related to investment income (US\$ 10.1bn in 7m 2021 vs US\$ 3.7bn in 7m 2020)
- The financial account continued to record capital inflows (US\$ 1.7bn in 7m 2021) which was primarily due to a improvement of global financial conditions for EMs

Private money remittances, US\$ bn



Ukraine's current and trade balance dynamics, US\$ bn





Prudent monetary policy implemented by independent regulator

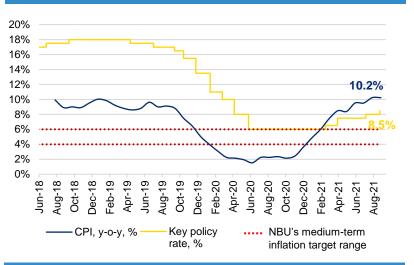
Comments

Medium-term consumer inflation target range: 5%+/-1%

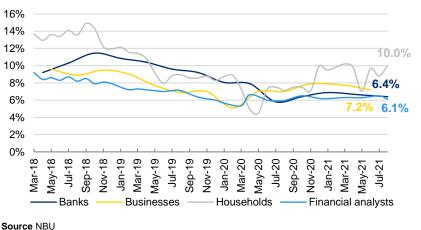
Y-o-y inflation as of August 2021: 10.2%

- After a maintaining the soft monetary policy as a response to Covid-19 recession. in March 2021 the NBU started the cycle of the rate hikes to curb the inflation. raising the key policy rates 4 times during March-Sept 2021 by 2.5 p.p.
- The NBU also will stop applying its anti-crisis monetary measures such as long-term refinancing tenders and interest rate swap auctions at the start of Q4 2021 to boost the efficiency of the monetary transmission mechanism
- In Jul-Aug 2021, consumer inflation came out lower than had been projected previously, yet was double digit for the first time since 2018. Inflationary pressures were generated by the rise in prices for certain foods and fuels and sustained consumer demand. Inflation expectations of households are also rising, which may lead to further NBU's policy rate hikes

Consumer price index (CPI) change and key policy rate



CPI expectations for the following 12 months



UAH/US\$ and UAH/EUR exchange rates dynamics

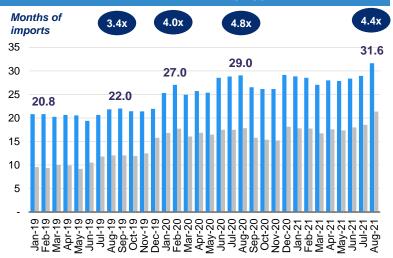


Accumulated international reserves

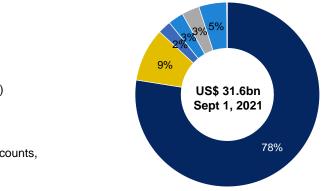
Comments

- Gross international reserves increased by 9.2% (m-o-m) and reached US\$ 31.6bn as of Sep 1, 2021 (covering 4.4 months of future imports)
- Maintained high levels of FX reserves and floating FX rate policy are the most influential factors providing strong buffer for Ukraine on the back of the current downturn
- Allocation of US\$ 2.7bn by the IMF was the main contributor of the reserves increase during August 2021. In addition, the international reserves increased on the back of NBU's net FX purchase (US\$ 348.3m), and FX domestic placements (US\$ 8.8m). Government transactions to repay public debt (US\$ 392.3m), and financial instruments revaluation loss (US\$ 31.6m) have slightly offset this impact

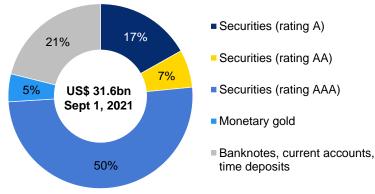
Gross and net international reserves (eop), US\$ bn



Gross international reserves by currency (Sep 1, 2021)



Gross international reserves by instrument (Sep 1, 2021)



Source NBU

USD

EUR

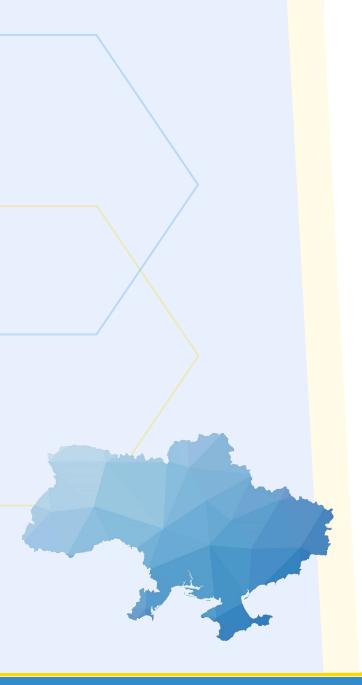
GBP

JPY

CNY

Gold

Other



Solid foundation for long-term economic growth

2 Return to gradual fiscal consolidation

3 Prudent debt management strategy

Reviving business climate and development prospects

5 Strong focus on ESG considerations

2022-2024 Budget Declaration

Key indicators of 2022 Draft Budget Law and 2022-2024 Budget Declaration								
On September 15, the Government has approved 2022 Draft Budget Law and		2020	2021E	2022F	2023F	2024F		
	Key macroeconomic assumptions							
	Nominal GDP, UAHbn	4,192	4,809	5,369	5,994	6,651		
submitted it to the	Real GDP growth, %	(4.0%)	4.1%	3.8%	4.7%	5.0%		
Parliament On May 31, the	CPI (eop), %	5.0%	8.9%	6.2%	5.3%	5.0%		
On May 31, the	PPI (eop), %	14.5%	17.0%	7.8%	6.2%	5.7%		
Government approved the Budget	Unemployment rate, %	9.5%	9.2%	8.5%	8.0%	7.8%		
Declaration for 2022 -	Trade deficit, USDbn	(1.8)	(6.2)	(8.6)	(10.6)	(12.1)		
2024 for the first time,	Key state budget indicators, UAHbn							
and on July 15 it was considered by the Parliament of Ukraine		Actual	Law ¹	Draft Law ²	3Y Budget Declaration	3Y Budget Declaration		
The Budget Declaration for 2022- 2024 is the Government's vision of the budget policy for the medium term. The document defines the main budget indicators and the goals of the state policy with the key	(i) Revenues	1,076.0	1,097.5	1,267.4	1,333.2	1,451.6		
	as % of GDP	25.7%	22.8%	23.6%	22.2%	21.8%		
	(ii) Expenditures	1,288.1	1,335.2	1,441.9	1,497.0	1,614.1		
	as % of GDP	30.7%	27.8%	26.9%	25.0%	24.3%		
	(iii) Net lending	5.5	9.2	13.5	16.0	17.1		
	as % of GDP	0.1%	0.2%	0.3%	0.3%	0.3%		
	Overall state budget deficit	217.6	246.8	188.0	179.8	179.6		
	as % of GDP	5.2%	5.1%	3.5%	3.0%	2.7%		
	State debt, as % of GDP	53.9%	56.9%	50.8%	48.0%	46.4%		
performance	State-guaranteed debt, as % of GDP	7.0%	7.8%	6.9%	6.6%	6.0%		
indicators.	State and state-guaranteed debt, as % of GDP	60.9%	64.7%	57.6%	54.6%	52.4%		

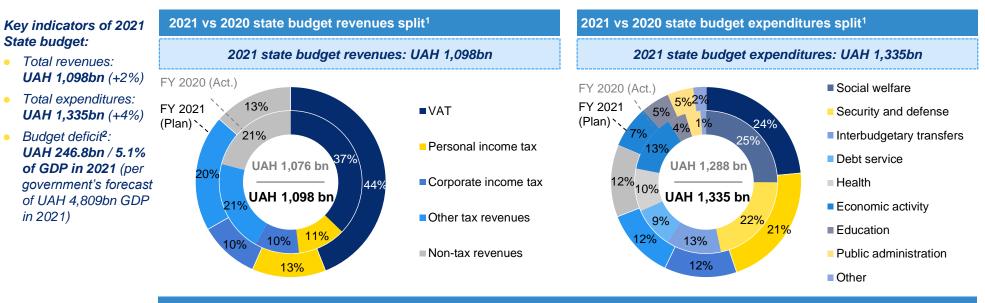
Source Ministry of Finance of Ukraine, State Treasury Service of Ukraine

Note 1 As of July 2021 (based on the monthly budget execution report of the State Treasury Service of Ukraine) Note 2 As of September 15, 2021

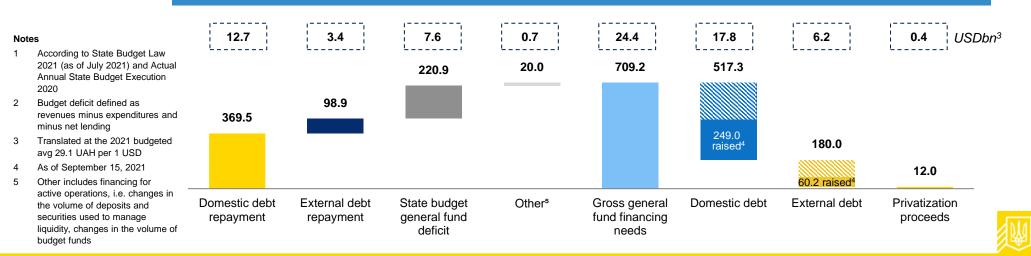
•

•

2021 state budget to resume gradual fiscal consolidation

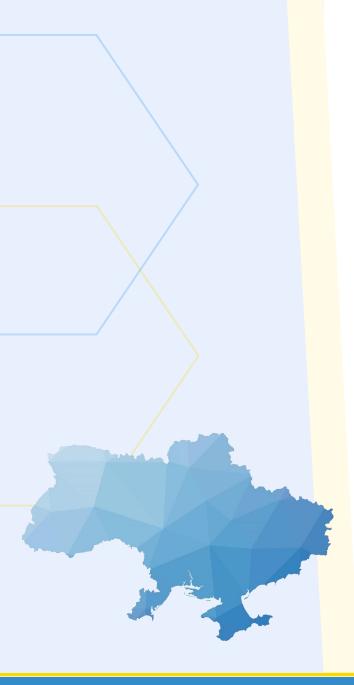


2021 State Budget Law: general fund financing, UAHbn



Jan-Jul 2021 state budget execution

UAH m	Jan-Jul 2020	Jan-Jul 2021	% diff.	FY 2021 (Law as of Jul)	% execution
Revenues	588,456	681,005	+16%	1,097,547	62%
Tax revenues, incl.	422,096	561,152	+33%	949,457	59%
Personal income tax and income charge	63,863	75,421	+18%	137,580	55%
Corporate profit tax	55,038	69,238	+26%	111,836	62%
Fee for the use of mineral resources	15,467	29,462	+90%	41,585	71%
Excises	72,416	86,017	+19%	137,546	63%
VAT (net of VAT reimbursement)	198,238	278,240	+40%	483,278	58%
Export and Import duties	15,332	20,673	+35%	33,934	61%
Other taxes and duties	1,741	2,101	+21%	3,697	57%
Non-tax revenues	166,361	119,853	(28%)	148,090	81%
Expenditures	(636,467)	(732,441)	+15%	(1,335,163)	55%
General public functions, incl.:	(90,792)	(104,310)	+15%	(218,685)	48%
Debt service	(68,248)	(79,018)	+16%	(159,836)	49%
Security and Defense	(137,492)	(148,484)	+8%	(285,301)	52%
Economic activity	(47,917)	(62,290)	+30%	(96,319)	65%
Protection of environment	(2,262)	(2,469)	+9%	(8,641)	29%
Healthcare	(42,273)	(86,542)	+105%	(164,330)	53%
Intellectual and physical development	(4,196)	(6,502)	+55%	(19,444)	33%
Education	(29,192)	(35,587)	+22%	(64,281)	55%
Social welfare	(188,386)	(191,888)	+2%	(313,473)	61%
Interbudgetary transfers	(93,946)	(94,356)	+0%	(164,323)	57%
Net lending	(3,184)	(2,000)	(37%)	(9,228)	22%
Primary state budget balance	17,052	25,582	+50%	(87,008)	-
Overall state budget balance	(51,195)	(53,436)	+4%	(246,844)	22%



Solid foundation for long-term economic growth

2 Return to gradual fiscal consolidation

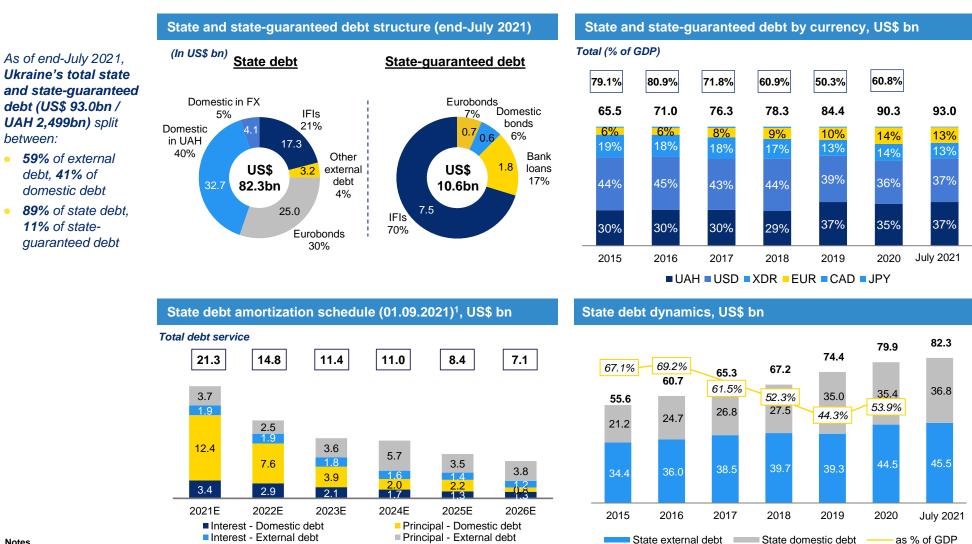
3 Prudent debt management strategy

Reviving business climate and development prospects

5 Strong focus on ESG considerations

4

Prudent and proactive debt management strategy



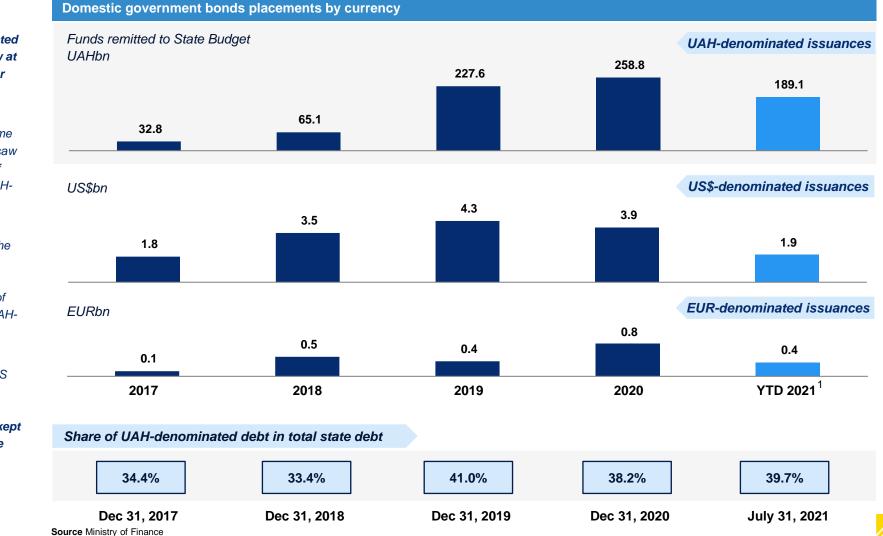
Notes

I Incl. outstanding debt obligations only

Switching focus to UAH-denominated issuances on domestic market

UAH-denominated issuances grew at 99% CAGR over 2017-2020

- After major 3.4x 2019 y-o-y volume increase, 2020 saw further growth of 14% y-o-y in UAHdenominated securities
- 9m 2021¹ kept the positive growth tendency with a major increase of 44% y-o-y for UAHdenominated issuances
- In line with MTDS objectives, FXdenominated issuances are kept relatively stable



1 As of September 14, 2021

Notes

Ukraine's domestic government bond holders

Source Ministry of Finance, NBU

On August 28, 2020, the NBU has eliminated obstacles for foreign investors to enter the Ukrainian securities market through establishment of the direct access to the purchase and sale of government bonds with the help of a "nominee holder"

From now on Ukrainian banks that have accounts with the NBU depository will be able to open depot accounts for its foreign clients for the purpose of buying and selling

Ukrainian government

As of September 14, 2021

According to NBU's survey

expectations of financial

analysts for the next 12

bonds

about inflation

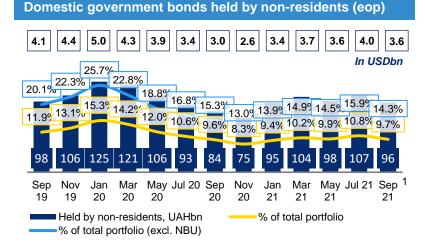
months

Notes

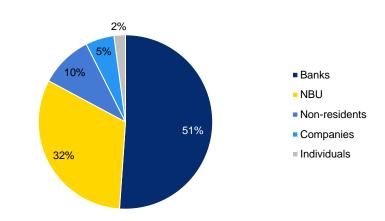
2

Key highlights

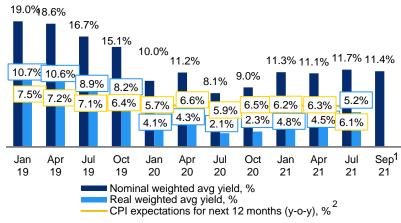
- With a c.51% share, banks are currently the largest holder of domestic government bonds followed by the NBU, which accounts for c.32% of the portfolio1
- At c.10% of total outstanding Ukrainian domestic government bonds as of September 2021¹, the portfolio held by nonresidents has recently returned on its upward trajectory (after Mar-Nov 2020 decline in line with the EM's capital outflow)
- Ukraine is making consistent steps to deepen domestic government bond market and to increase share of nonresidents in local currency bonds portfolio
 - A link between Clearstream, the international central securities depository, and the depository of the NBU active since May 2019 ensuring streamlined access to Ukraine's domestic government bond market



Domestic government bond holders¹



Nominal and real weighted avg yields at primary auctions, %



Source Ministry of Finance of Ukraine, NBU

Pipeline of official concessional external financing

	Partner	Programs	Pipeline financing
Combined with a proactive response to Covid-19 economic fallout, Ukraine managed to secure a range of concessional financing from its international partners to cover significant portion of external financing needs for 2021	International Monetary Fund	 On August 25th 2021, Ukraine has received US \$ 2.7bn (SDR 1.9bn) under SDR allocation program, part of IMF's assistance to member countries in economic recovery from the Covid-19 On June 9th 2020, IMF Executive Board approved 18-month Stand-By Arrangement (SBA) for Ukraine, under which US\$ 2.1bn (SDR 1.5bn) was disbursed immediately. The second tranche is expected in the coming months, which should amount to US\$ 700m (SDR 500m). The total amount of program is US\$ 5.1bn (SDR 3.6bn) that will be directed to support BoP and budget to help address the effects of Covid-19 while moving forward important structural reforms 	US\$ 3.0bn ¹
	European Union	 EUR 1.2bn MFA program for Ukraine was adopted within EUR 3.0bn support package to neighboring partners in May 2020. The first EUR 623.5m tranche has been provided on December 9, 2020. The decision on the disbursement of the second tranche of EUR 600m was made on September 15, 2021 following the implementation of the required structural reforms Since 2014, the EU has approved EUR 5.0bn in MFA support for Ukraine, o/w EUR 3.3bn were disbursed during 2014-2018, EUR 1.1bn in 2020 In addition, various European institutions provide significant financial support for Ukraine, e.g. EUR 340m from the EIB within "Early Recovery Programme" disbursed in late 2020 	EUR 0.6bn
	World Bank	 On September 9th, 2021, the World Bank representatives announced its readiness to allocate US\$ 230m to Ukraine within the framework of the COVAX global initiative until December 2021 On June 25th, 2021, the first US\$ 350m Economic Recovery Development Policy Loan (DPL) was disbursed. The second US\$ 350m loan is being structured at the moment 	US\$ 0.6bn
Notes	Total amount of envi	saged external financing from the official partners	c.US\$ 4.3bn

Notes 1

Translated from SDR to US\$ based on 1.4256 US\$ per 1 SDR IMF exchange rate as of September 10, 2021

Status of cooperation between Ukraine and the IMF

New US\$ 2.7bn SDR allocation program

On August 25, 2021, Ukraine has received more than US\$ 2.7bn (SDR 1.9bn) under SDR allocation program as part of IMF's assistance to member countries in economic recovery from the coronavirus crisis. The amount is proportional to Ukraine's existing quotas in the Fund (0.0042%)

Current 18-month US\$ 5.0bn SBA program

- On May 21, 2020, a Staff Level Agreement on a new 18-month SDR 3.6bn (c. US\$ 5.1bn) arrangement under the Stand-By Arrangement (SBA) was agreed and approved by the Executive Board on June 9
- It replaced the Staff Level Agreement on a 3-year Extended Fund Facility (EFF) program which was agreed in December 2019
- Currently, the Ministry of Finance is working on the completion of the first review of the current program and expects the IMF mission in Sep 2021
- The size of the second tranche under SBA program may amount to more than US\$ 700m (SDR 500m). More details are subject to the upcoming IMF mission

Key priorities under new IMF's 2020 SBA program:

- Mitigating the economic impact of the crisis, including by supporting households and businesses
- > Ensuring continued central bank independence and a flexible exchange rate
- Safeguarding financial stability while recovering the costs from bank resolutions
- Moving forward with key governance and anti-corruption measures to preserve and deepen recent gains

Past EFF, SBA and SDR programs **Availability date / Reviews** SDR m US\$ m SDR allocation program (US\$ 2.7bn) August 25, 2021 [disbursed] 1,928 2,738 Total SDR program 1,928 2,738 SBA 2020 program (US\$ 5.0bn, 179% of quota) June 9, 2020 [disbursed] 2,076 1,500 Following reviews 2,100 2,9941 3.600 Total SBA program 5.070 SBA 2018 program (US\$ 3.9bn, 139% of quota) December 18, 2018 1.000 1.391 Total SBA program 1.000 1,391 EFF 2015 program (US\$ 17.5bn, 900% of quota) March 11, 2015 3.546 4.879 July 31, 2015 [1st review] 1.182 1.659 September 15, 2016 [2nd review] 716 1,003 April 3, 2017 [3rd review] 734 996 Total EFF program 6,178 8,537

Note 1 Past tranches translated at NBU XDR/US\$ exchange rate as of the date of their receipt, future tranches (SBA 2020 program) translated per the IMF's rate of 0.7014 SDR/USD as of September 10, 2021

Sources IMF, Ministry of Finance

Note 1 Translated from SDR to US\$ based on 1.4256 US\$ per 1 SDR IMF exchange rate as of September 10, 2021

W

B / Positive credit rating affirmed by Fitch, B / Stable - by S&P

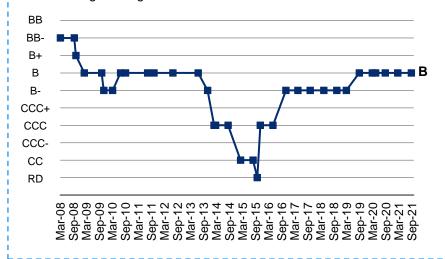
FitchRatings

Rating: B, Positive

Last update: Aug 6, 2021, reaffirmed at B, outlook raised to positive Next update: Feb 2022

Key rating drivers of the last review:

- Track record of multilateral support and a credible macroeconomic policy framework that has underpinned resilience to the coronavirus shock and macroeconomic stability
- FX reserves consolidation, commitment to inflation-targeting and prudent fiscal policy with noticeable reduction in government debt
- Expectations for gradual fiscal consolidation and continuation of macroeconomic policies
- Human development indicators compare favorably with the peer group, a net external creditor position of close to 11% of GDP, and lower general government debt than the 'B' median



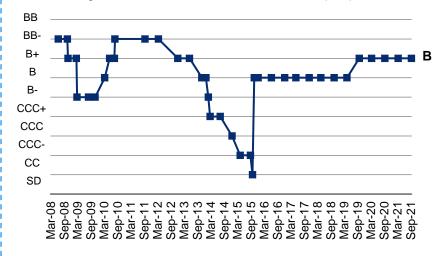
S&P Global


Rating: B, Stable

Last update: Sep 10, 2021, reaffirmed at B, outlook stable Next update: Feb 2022

Key rating drivers of the last review:

- Ukraine's growth, balance of payments, and public finances all outperformed the expectations in 2020
- Reserve adequacy has improved, providing a cushion against potential adverse external developments including further delays in the disbursement of concessional loans
- Stronger macroeconomic management since 2015 and augmented foreign exchange (FX) reserves
- The ongoing implementation of reforms helps the government access commercial debt markets and receive concessional funding from international financial institutions (IFIs)





Solid foundation for long-term economic growth

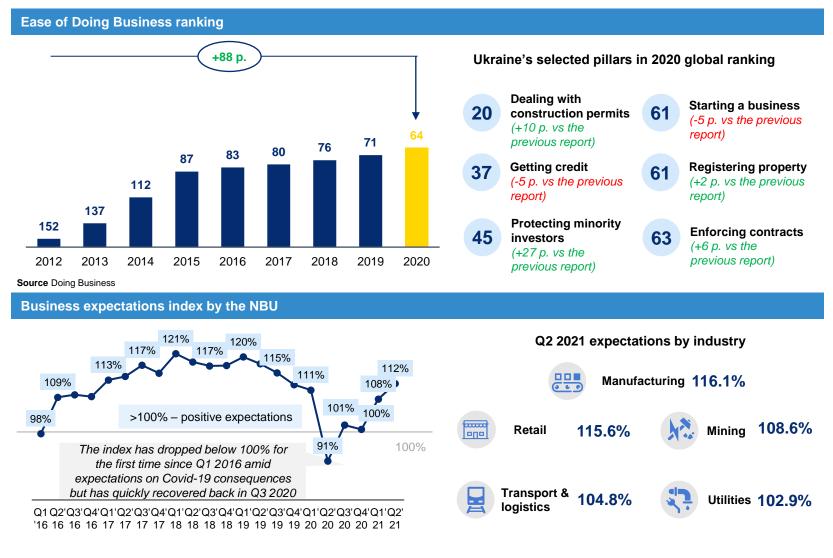
2 Return to gradual fiscal consolidation

3 Prudent debt management strategy

4 Reviving business climate and development prospects

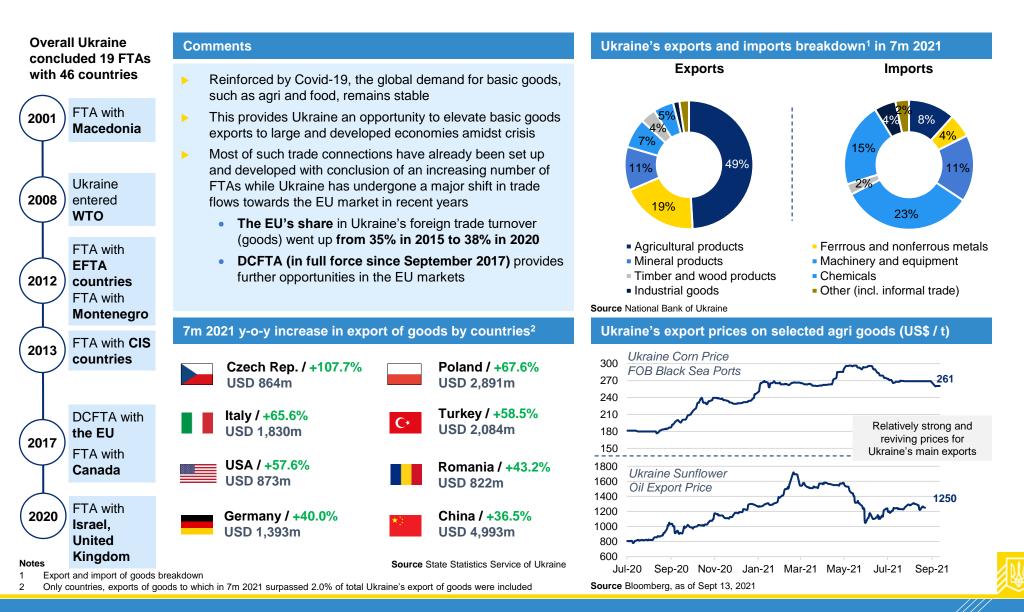
5 Strong focus on ESG considerations

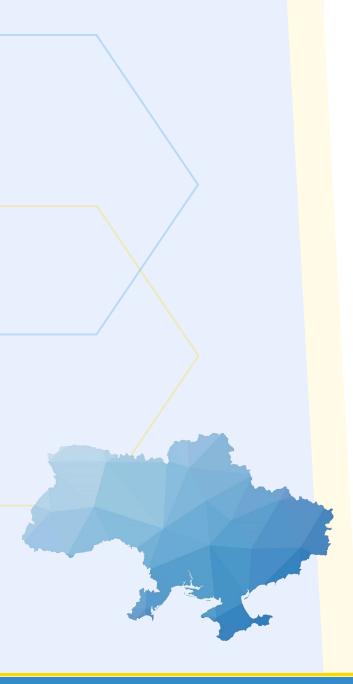
Business climate improvement to accelerate growth potential



Source NBU

Seizing crisis opportunity for agri exports





Solid foundation for long-term economic growth

2 Return to gradual fiscal consolidation

3 Prudent debt management strategy

Reviving business climate and development prospects

5 Strong focus on ESG considerations

ESG: environmental

Ukraine's Paris RES installed capacity dynamics as of eop, MW **Electricity production from RES, TWh** agreement commitments Share or RES in 1.2% 7.3% 0.9% 1.0% 1.7% 3.6% 8.3% total power 7,487 SPPs Ukraine is a Party to the output, % WPPs 6,673 UNFCCC and is one of 10.9 Biomass and Biogas 1,453 the first countries which 1,111 ratified the Paris 8.5 4,723 Agreement. 1,025 Ukraine's 1st NDC 5.5 defines GHG emissions 5,823 5,363 target as 'not exceeding 1,713 2.6 60% of the 1990 level'. 1.9 1,184 3.555 1.6 1.5 389 821 (63% as of end 2019) 701 1,225 758 In April 2021, the draft of 458 359 2015 2016 2017 2018 2019 2020 7m'21 the 2nd NDC were 2015 2016 2017 2018 2019 2020 7m'21 published, aiming to

Key environmental initiatives / commitments

- **2016:** Ukraine signed the **Paris agreement** in April (which commits Ukraine to ensuring that greenhouse gas emissions in 2030 will not exceed 60% of the 1990 emissions level) and ratified it in September
- **2017:** the government adopted the **Energy Strategy of Ukraine until 2035**. It outlines measures to: (i) reduce greenhouse gas emissions, and (ii) restructure the coal sector to reduce its environmental impact
- June 2020: Government signs Memorandum with green energy producers
- August 2020: IFC Partnered with Ukraine's National Securities and Stock Market Commission to Boost Green Finance. The SAEE¹ developed a draft Concept for the implementation of a green bond market in Ukraine
- March 2021: Ukraine approved National Economic Strategy 2030, committing to reach 25% share of renewables as of 2030
- > June 2021: President signed a law on the launch of "Green Country" project, aimed at increasing the forest area by 1m ha in 10 y.
- August 2021: Ministry of Energy has developed a bill to change "green tariff". It involves a replacement of Feed-in-Tariff mechanism to Feed-in-Premium, whereby RES producers are paid a premium price in addition to the wholesale price

September 2021

Sources SAEE, Ministry of Energy

reduce GHG emissions

The draft of 2nd NDC targets the share of

to the 1990 level.

actual target).

of Ukraine, Ukrenergo

by 65% in 2030 compared

renewables to account for

30% by 2030 (vs. 25%

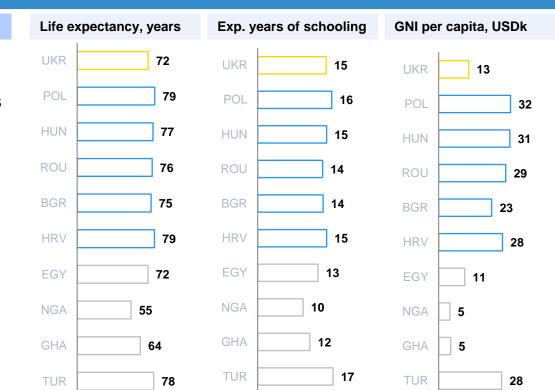
ESG: social

UNPD Human Development Index 2020



While life expectancy and education indices perform relatively in line with the regional peers and generally overperform rating peers, the income measure, GNI per capita, is the one pulling the country's ranking down

Ran	king po	sition	(out	of 189)		Lif	e
	UKR				74		UK	(F
	POL					35	PC)L
eers	HUN					40	HU	N
Regional peers	ROU					49	RO	l
Regi	BGR					56	BG	iR
	HRV					43	HR	٢.
	EGY	<u>.</u>		116	6		EG	έY
Rating peers	NGA		161	I			NG	βA
Rating	GHA	*		138			GH	IA
	TUR	C*				54	TU	IF



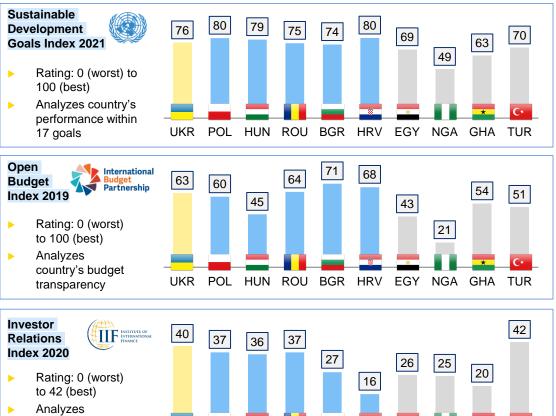
In order to further enhance the country's human capital, both education and healthcare sectors are currently undergoing reforms with the following key priorities:

- Education: (i) affordable and quality pre-school education, (ii) New Ukrainian School, (iii) modern professional (vocational) education, (iv) quality higher education and development of adult education, (v) development of science and innovation
- **Healthcare:** (i) implementation of the new financing mechanism "money follows the patient", (ii) introduction of "family" doctors, (iii) primary care, palliative care, and emergency medical care 100% funded by the state, (iv) new methods for procuring and distributing vaccines, (v) new licensing and educational standards for doctors, etc.

Sources UNDP, Ministry of Education and Science of Ukraine, Ministry of Health of Ukraine

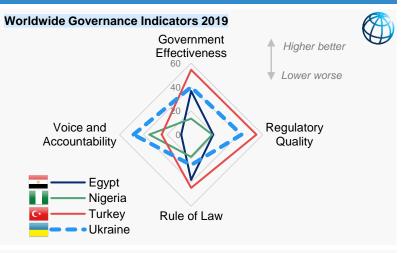
ESG: governance

Ukraine vs peers in governance ratings





WGI and other developments on governance



- Worldwide Governance Indicators (WGI) are published by the World Bank and constitute an important basis for sovereign credit ratings
 - Ukraine performs in line with its rating peers demonstrating relatively solid performance in Voice and Accountability, Government Effectiveness and Regulatory Quality pillars
- Besides the mentioned indices, Ukraine has also topped **Transparent Public Procurement Rating** in 2019 (among 31 countries) and was highly appraised with regard to the fiscal transparency in the **U.S. 2020 Fiscal Transparency Report**
- European Open Data Portal named **Ukraine as one of the trend-setter in opening up the finance data** in Europe because of its online data platform E-data. This platform combines several three portals: Spendings, OpenBudget, ProIFIs.

